INVESTMENT OBJECTIVE

Invest in 15-20 companies with sustainable business that endure across market cycles from the universe of top 250 companies by market capitalization.

KEY FEATURES OF THE PORTFOLIO

- Investing in only listed Indian Companies
- No exposure to derivatives
- •Holding period >12-15 quarters
- •Blend of Growth and Value Investing
- Maximum single security exposure 12 %
- Maximum Single Sector exposure 20 %

KNOW YOUR INVESTMENT APPROACH

FFFC			
FUND MANAGERS	JAYANT MAMANIA, ARPIT SHAH & AMIT DOSHI		
BENCHMARK	BSE 500 TRI		
SIP AVAILABLE	YES		
REPORTING	MONTHLY		
PORTFOLIO CONSTRUCTION	MODEL		
VOLATILITY	MODERATE		
TIME HORIZON	3-5 YEARS		
INVESTMENT BASKET	TOP 250 COMPANIES BY MARKETCAP		
LAUNCH DATE	03-Jul-2020		

FEES	FIXED	HYBRID	
	2%	1 %	
	NIL	5 %	

FINANCIAL RATIO

P/E RATIO	P/B RATIO	
25.60	5.30	

WRITE TO US

connect@carepms.com

FOLLOW US-









CAREPMS BROCHURE



SEBI REGISTRATION NUMBER

INP000004128

PERFORMANCE

Period	l Month	3 Months	6 Months		
Care PMS Large & Midcap	-1.9%	-3.7%	-10.5%		
BSE 500 TRI	-3.4%	-4.8%	-8.2%		
Longer Period					
Period	1 Year	3 Years	Inception		
Care PMS Large & Midcap	18.2%	22.5%	24.6%		
Care PMS Large & Midcap BSE 500 TRI	18.2% 9.7%	22.5% 14.2%	24.6% 23.3%		

INVESTMENT CRITERIA

Attratctive Business Professional Strong Valuation Growth Management **Financials**

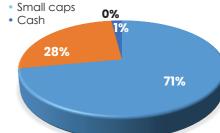
ASSET ALLOCATION

- Equities
- Cash

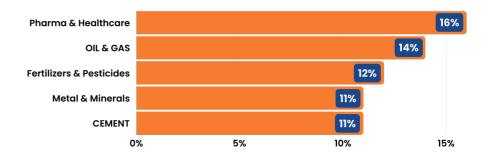


MARKET CAP

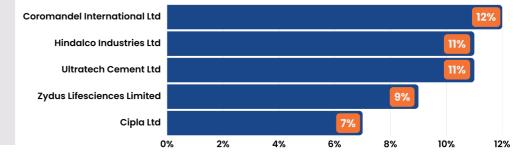
- Large Caps Mid caps



TOP 5 SECTORS



TOP 5 COMPANIES



DISCLAIMERS

- *Investment into equities are subject to market risk. Please read the disclosure document carefully before investing.
- *Returns are not verfied by SEBI