INVESTMENT OBJECTIVE

Invest in Indian listed companies via fundamental research backed ideas to compound capital over the long-term. The Strategy involves a greater allocation towards small-cap companies exhibiting substantial business growth rates available at reasonable valuation

KEY FEATURES OF THE PORTFOLIO

- •Sector-agnostic, Bottom-up, Stock-specific portfolio.
- •Holding period >15-18 quarters
- •Blend of Growth and Value Investina
- Focussed on multi-baggers
- •70% exposure to small-cap
- Max single stock weight 12%
- Max single sector weight 20%

KNOW YOUR INVESTMENT APPROACH

LAUNCH DATE		19-jULY-2011		
TIME HORIZON		5-7 YEARS		
VOLATILITY		HIGHER		
PORTFOLIO CONSTRUCTION		INDIVIDUAL		
REPORTING		MONTHLY		
SIP AVAILABLE		YES		
BENCHMARK		BSE 500 TRI		
FUND MANAGERS		JAYANT MAMANIA, ARPIT SHAH & AMIT DOSHI		
FEES	FIXED	HYBRID	VARIABLE*	
	2.5 %	1 %	1 %	
	NIL	10 %	15 %	
	*Fixed fees will be reduced from performance fees			

FINANCIAL RATIO

P/E RATIO	P/B RATIO	
24.00	3.20	

WRITE TO US

connect@carepms.com

FOLLOW US-









CAREPMS BROCHURE



SEBI REGISTRATION NUMBER INPO00004128

DISCLAIMERS

- *Investment into equities are subject to market risk. Please read the disclosure document carefully before investing.
- *Returns are not verfied by SEBI

PERFORMANCE

1 Month	3 Months	6 Months	1 Year			
-6.3%	-11.3%	-13.2%	6.0%			
-3.4%	-4.8%	-8.2%	9.7%			
Longer Period						
3 Years	5 Years	10 years	Inception			
17.1%	29.7%	15.4%	21.6%			
14.2%	18.3%	13.0%	13.5%			
	-6.3% -3.4% 3 Years 17.1%	-6.3% -11.3% -3.4% -4.8% 3 Years 5 Years 17.1% 29.7%	-6.3% -11.3% -13.2% -3.4% -4.8% -8.2% 3 Years 5 Years 10 years 17.1% 29.7% 15.4%			

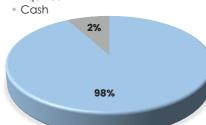
As on January 31, 2025

INVESTMENT CRITERIA

Business Growth Professional Management Strong Financials Attratctive Valuation

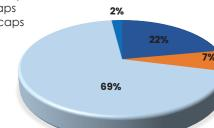
ASSET ALLOCATION

Equities

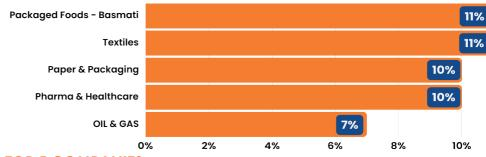


MARKET CAP

- Large Caps
- Mid caps
- Small caps
- Cash



TOP 5 SECTORS



TOP 5 COMPANIES

